

### Make space to work better.

### **Space for Flexibility**

Feeling stuck in your current layout? Our modular components can be positioned anywhere in your office (now or in the future).

### **Space for Affordability**

Maximize your floor plan without maxing out your budget and speed up your timeline by avoiding pricey construction.

### **Space for Sustainability**

Reusable walls prevent wasteful demolition for custom build-outs, which means we reduce stuff that ends up in a landfill.

### One Click, Your Walls Ship


We'll get your order boxed up and ready to go faster than you can say "I need Space." Your new walls are delivered and installed in under 10 business days.



## Make space to Confer + Connect Come in, stay a while: Confer and Connect Spaces feature four 1 Confer Space is 92 sq. ft. and walls to create an enclosed space for formal conference rooms, comfortably seats up to 4 people impromptu standup meetings, and all the other ways your team 2 Connect Space is is 137 sq. ft. and connects. comfortably seats up to 6 people Choose from open, semi-private, and private panel layouts that offer your ideal level of visual privacy and maintaining sight lines. Optional door and ceiling baffles (coming soon!) sold separately. \*Fabric Panels coming soon.



Make space to collaborate.






#### Retreat

Come and go as you please: Retreat, Recess, and Refocus Spaces feature three walls to create a semi-enclosed space that encourages spontaneous, cross-company communication and teamwork.

Retreat Space is a more casual, comfy setting for up to four teammates. It offers privacy, but still feels connected to the rest of the office.

1 **Retreat Space** is 92 sq. ft. and comfortably seats up to 4 people

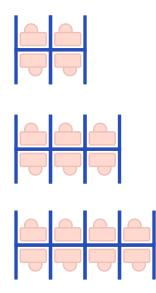
\*Fabric Panels coming soon.







# Make space to think solo.




#### Hone

Hone is a similar layout as Hustle, just a slightly cozier Space. The smaller square footage is perfect for getting a greater number of private workspaces into your open floor plan.

Hone Spaces come in 4-, 6-, or 8-seat configurations.

1 Each **Hone Space** is 23 sq. ft. section and seats 1 person







### Ready for some

space?

Our ready-to-ship Spaces are in stock and can be delivered and installed in under 10 business days. If you want to know more about PoppinSpaces, need a custom Space, or if you simply want ideas, we're here for you. We can't wait for you to get some Space!

Visit poppin.com/meet-poppinspaces for more info.



FOR SALES

sales@poppin.com (866) 926-4922

FOR TRADE

trade@poppin.com (866) 547-0970

NY HEADQUARTERS 16 Madison Sq West 3rd Floor New York, NY 10010

©Poppin 2021